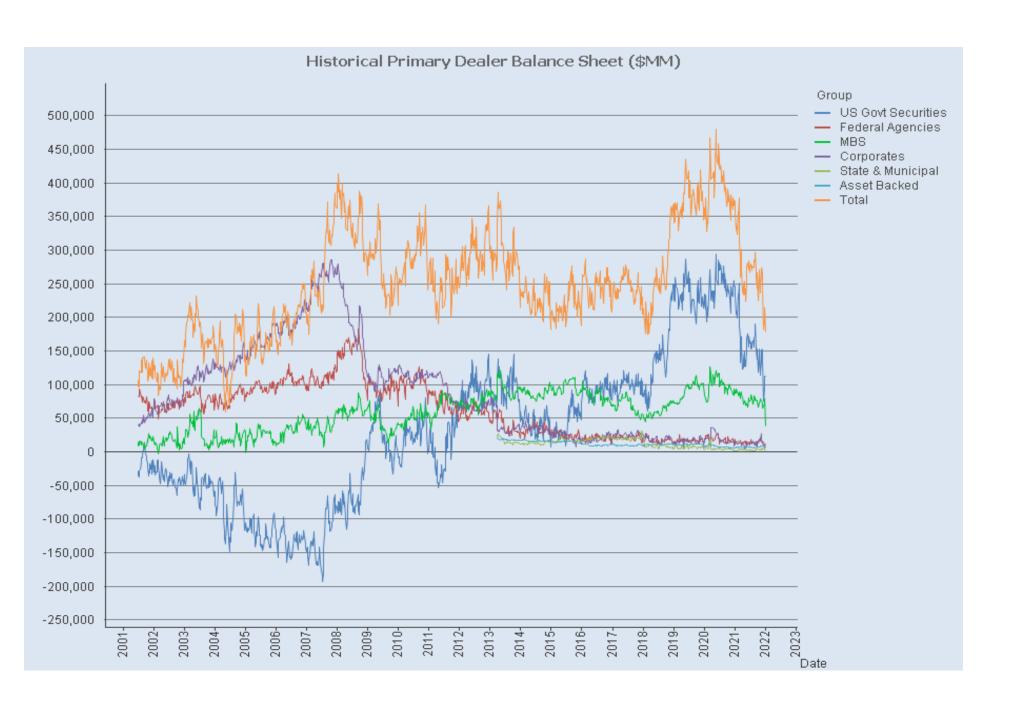
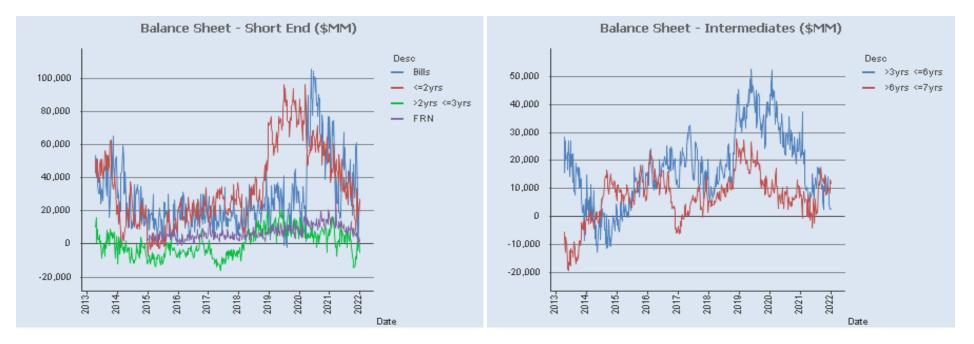


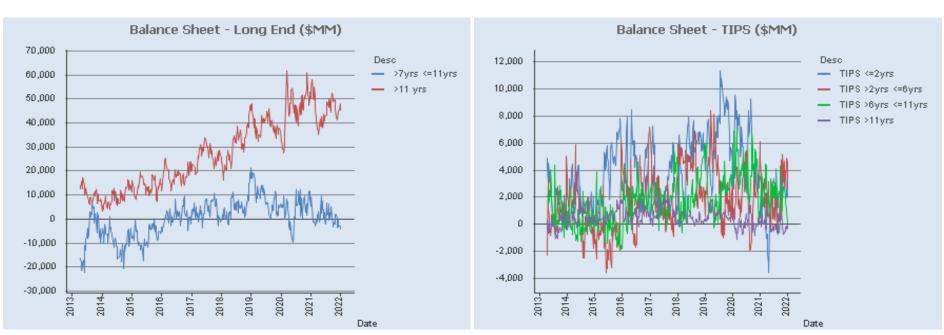
Primary Dealer Balance Sheet Data (\$MM)

•	1/5/2022	12/29/2021	12/22/2021	12/15/2021
US Govt Securities	\$112,111	\$112,641	\$94,996	\$75,588
Bills	\$26,991	\$16,855	\$13,120	(\$3,975)
<=2yrs	\$26,442	\$20,244	\$21,642	\$17,040
>2yrs <=3yrs	(\$5,007)	\$4,185	\$43	(\$2,849)
>3yrs <=6yrs	\$3,046	\$2,394	\$2,390	\$4,172
>6yrs <=7yrs	\$11,904	\$13,223	\$8,300	\$9,810
>7yrs <=11yrs	(\$4,168)	(\$2,729)	(\$3,021)	(\$3,330)
>11 yrs	\$45,442	\$47,983	\$45,727	\$44,947
Floating Rate Notes	\$2,074	\$3,989	(\$565)	\$2,019
TIPS <=2yrs	\$2,732	\$2,105	\$1,957	\$2,430
TIPS >2yrs <=6yrs	\$2,644	\$4,604	\$4,876	\$4,334
TIPS >6yrs <=11yrs	\$50	\$118	\$853	\$1,140
TIPS >11yrs	(\$39)	(\$330)	(\$326)	(\$150)
Federal Agencies	\$11,334	\$7,987	\$10,638	\$10,528
Discount Notes	\$3,752	\$992	\$2,514	\$2,233
Coupons	\$7,582	\$6,995	\$8,124	\$8,295
MBS	\$38,360	\$78,677	\$71,924	\$67,705
Federal Agcy & GSE PT RMBS	\$0	\$41,616	\$34,436	\$29,980
Federal Agcy & GSE Other RMBS	\$17,738	\$16,447	\$16,530	\$16,676
Federal Agcy & GSE CMBS	\$6,779	\$7,213	\$7,305	\$7,028
Non-Agcy RMBS	\$7,923	\$7,306	\$7,464	\$7,530
Non-Agcy CMBS	\$5,920	\$6,095	\$6,189	\$6,491
Corporates	\$7,744	\$5,667	\$10,049	\$14,686
Commercial Paper	\$5,925	\$3,303	\$6,594	\$8,813
IG <=13mths	\$683	\$425	\$633	\$712
IG >13mths	\$1,745	\$2,686	\$3,682	\$5,603
Below IG	(\$609)	(\$747)	(\$860)	(\$442)
State & Municipal	\$2,206	\$3,143	\$4,122	\$5,760
<=13mnths	\$303	\$333	\$430	\$1,013
>=13mnths	\$1,418	\$1,547	\$1,668	\$1,527
Variable Rate Demand Notes	\$485	\$1,263	\$2,024	\$3,220
Asset Backed	\$6,800	\$7,036	\$7,502	\$8,011
Credit Card Backed	\$130	\$95	\$100	\$140
Student Loans Backed	\$1,290	\$1,377	\$1,354	\$1,698
Automobile Loans Backed	\$2,126	\$2,349	\$2,468	\$2,729
Other Asset Backed	\$3,254	\$3,215	\$3,580	\$3,444
Total	\$178,555	\$215,151	\$199,231	\$182,278

Source: FRB NY







Copyright ©2020 Amherst Pierpont Securities LLC and its affiliates ("Amherst Pierpont"). All rights reserved. Amherst Pierpont Securities LLC is a member of FINRA and SIPC. This material is intended for limited distribution to institutions only and is not publicly available. Any unauthorized use or disclosure is prohibited.

In making this material available, Amherst Pierpont (i) is not providing any advice to the recipient, including, without limitation, any advice as to investment, legal, accounting, tax and financial matters, (ii) is not acting as an advisor or fiduciary in respect of the recipient, (iii) is not making any predictions or projections and (iv) intends that any recipient to which Amherst Pierpont has provided this material is an "institutional investor" (as defined under applicable law and regulation, including FINRA Rule 4512) and that this material will not be disseminated, in whole or part, to any third party by the recipient.

The author of this material is an economist, desk strategist or trader. In the preparation of this material, the author may have consulted or otherwise discussed the matters referenced herein with one or more of Amherst Pierpont's trading desks, any of which may have accumulated or otherwise taken a position, long or short, in any of the financial instruments discussed in or related to this material. Further, Amherst Pierpont or any of its affiliates may act as a market maker or principal dealer, and may have proprietary interests that differ or conflict with the recipient hereof, in connection with any financial instrument discussed in or related to this material.

This material (i) has been prepared for information purposes only and does not constitute a solicitation or an offer to buy or sell any securities, related investments or other financial instruments, (ii) is neither research, a "research report" as commonly understood under the securities laws and regulations promulgated thereunder nor the product of a research department, (iii) or parts thereof may have been obtained from various sources, the reliability of which has not been verified and cannot be guaranteed by Amherst Pierpont, (iv) should not be reproduced or disclosed to any other person, without Amherst Pierpont's prior consent and (v) is not intended for distribution in any jurisdiction in which its distribution would be prohibited.

In connection with this material, Amherst Pierpont (i) makes no representation or warranties as to the appropriateness or reliance for use in any transaction or as to the permissibility or legality of any financial instrument in any jurisdiction, (ii) believes the information in this material to be reliable, has not independently verified such information and makes no representation, express or implied, with regard to the accuracy or completeness of such information, (iii) accepts no responsibility or liability as to any reliance placed, or investment decision made, on the basis of such information by the recipient and (iv) does not undertake, and disclaims any duty to undertake, to update or to revise the information contained in this material.

Unless otherwise stated, the views, opinions, forecasts, valuations, or estimates contained in this material are those solely of the author, as of the date of publication of this material, and are subject to change without notice. The recipient of this material should make an independent evaluation of this information and make such other investigations as the recipient considers necessary (including obtaining independent financial advice), before transacting in any financial market or instrument discussed in or related to this material.